

### LEGISLATIVE BUDGET BOARD

## Texas Juvenile Justice Department: Historical Funding, Cost Per Day, and Projected Populations

PRESENTED TO THE HOUSE APPROPRIATIONS COMMITTEE LEGISLATIVE BUDGET BOARD STAFF

**SEPTEMBER 2022** 

# Agenda

- Agency-Wide Expenditures and Appropriations
- Historical Full-Time Equivalent (FTE) Appropriations
- Historical Average Daily Population and Cost Per Day
  - State-Run Secure Facilities
  - State-Run Halfway Houses
  - Contracted Residential Placements
- Projected Residential Population and Capacity

# **TJJD Historical Funding**

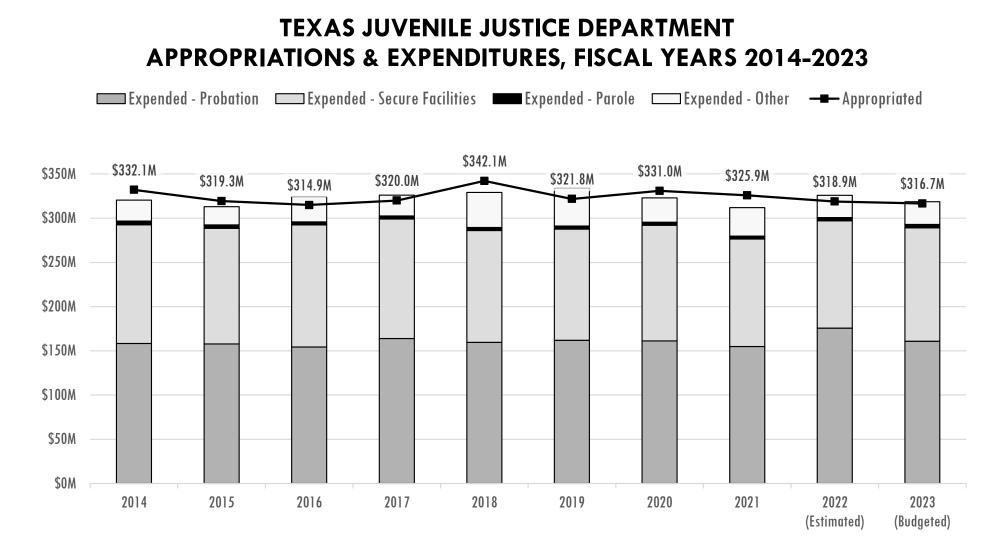
- The Texas Juvenile Justice Department (TJJD) aims to provide financial and professional assistance to local juvenile probation departments, provide regulatory oversight of local probation departments, and to ensure public safety and the provision of effective programming and rehabilitative services to juveniles committed to TJJD state services and facilities.
- The fiscal year 2021 and fiscal year 2022 General Revenue Coronavirus Relief Fund swap did not affect the total appropriation amount to TJJD.

### **APPROPRIATIONS & EXPENDITURES, FISCAL YEARS 2014-2023**

(IN MILLIONS)

CATEGORY	FY 2014	FY 2015	FY 2016	FY 2017	FY 2018	FY2019	FY 2020	FY 2021	FY 2022	FY 2023
All Funds Expended	\$320.4	\$312.9	\$324.5	\$326.0	\$329.3	\$334.0	\$323.0	\$312.0	\$325.9	\$318.6
All Funds Appropriated	\$332.1	\$319.3	\$314.9	\$320.0	\$342.1	\$321.8	\$331.0	\$325.9	\$318.9	\$316.7

# **Agency-Wide Expenditures & Appropriations**



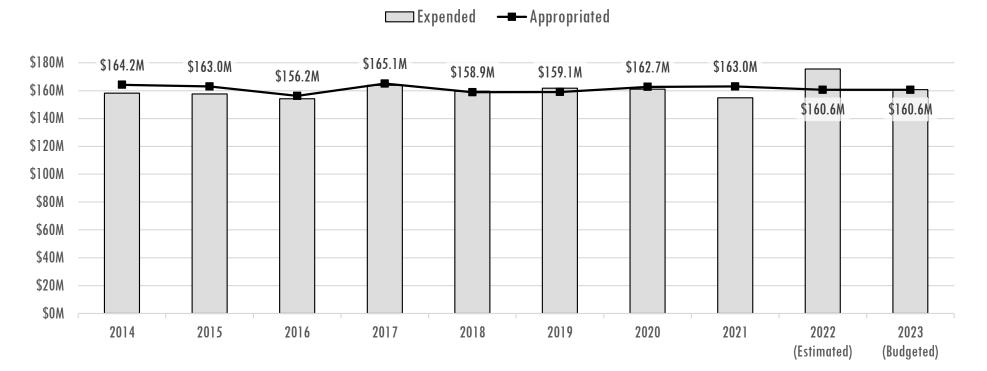
# **Probation & Community Juvenile Justice**

#### Goal A, Including:

- Prevention and Intervention
- Basic Probation Supervision
- Community Programs

- Pre- and Post-Adjudication Facilities
- Regional Diversion Alternatives

### **EXPENDITURES & APPROPRIATIONS, FISCAL YEARS 2014-2023**



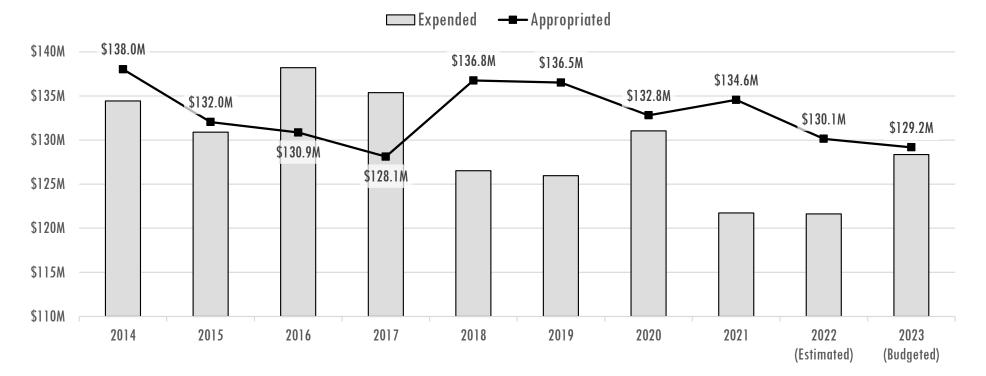
# State Services & Secure Facilities

### Goal B in Part, Including:

Facility Operations

- Assessment, Orientation, and Placement
- Supervision and Food Service
  Health and Psychiatric Care
- Education
- Halfway House Operations
- Contract Residential Placement

### **EXPENDITURES & APPROPRIATIONS, FISCAL YEARS 2014-2023**

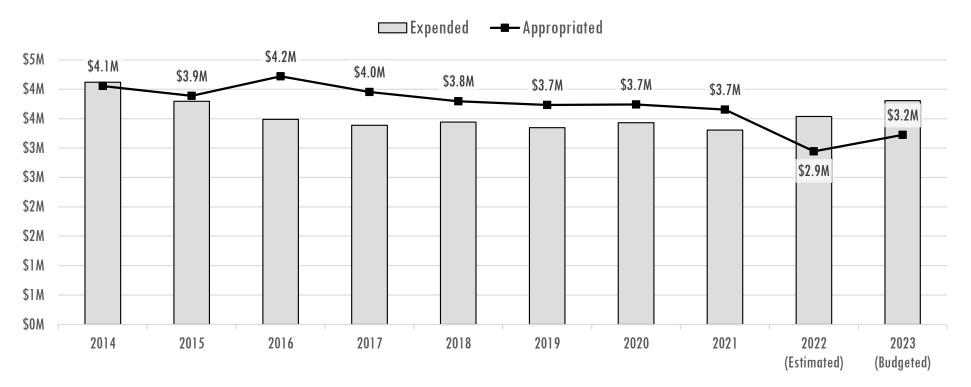


### **Parole Services**

#### Goal C:

- Parole Direct Supervision
- Parole Programs and Services

### **EXPENDITURES & APPROPRIATIONS, FISCAL YEARS 2014-2023**



# Other

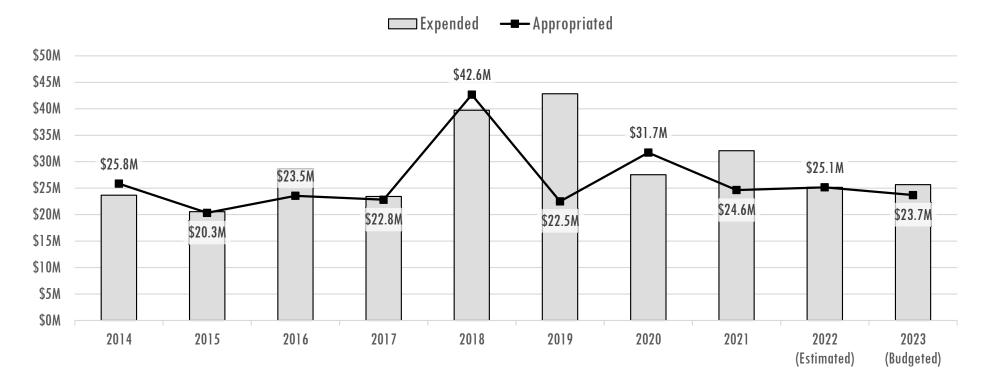
#### Goal B in Part and Other Goals, Including:

- Office of the Independent Ombudsman
- Office of the Inspector General

- Information Technology
- Training and Certification

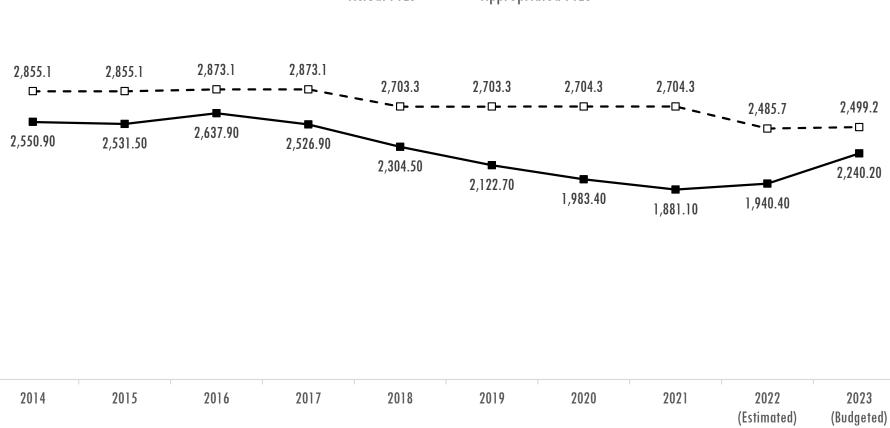
• Facility Maintenance

### EXPENDITURES & APPROPRIATIONS, FISCAL YEARS 2014-2023



## **Historical Full-Time Equivalent Appropriations**

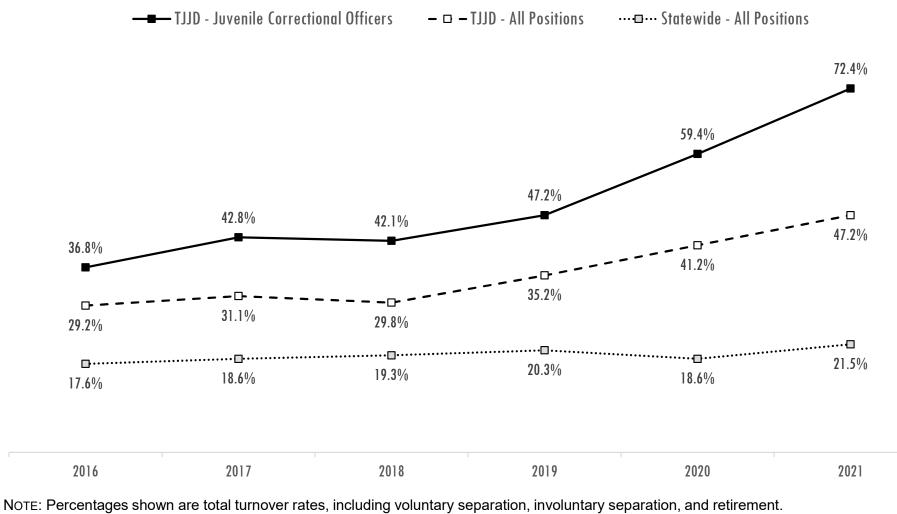
### ACTUAL & APPROPRIATED FTE POSITIONS, FISCAL YEARS 2014-2023



→ Actual FTEs → □ → Appropriated FTEs

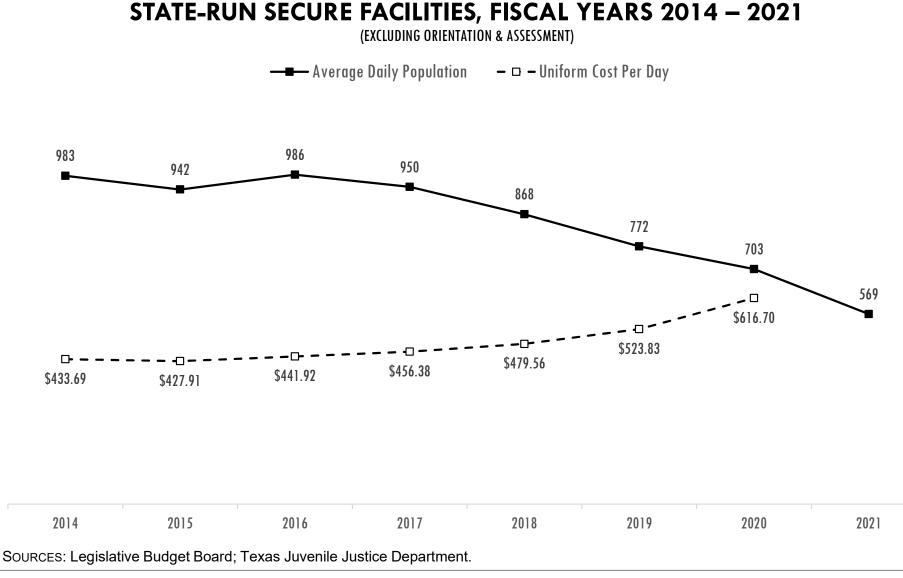
# **Agency Turnover**

### **TJJD TURNOVER COMPARISONS, FISCAL YEARS 2016 - 2021**



SOURCE: State Auditor's Office Annual Report on Classified Employee Turnover, Fiscal Years 2016 to 2021.

## **Average Daily Population & Cost Per Day**

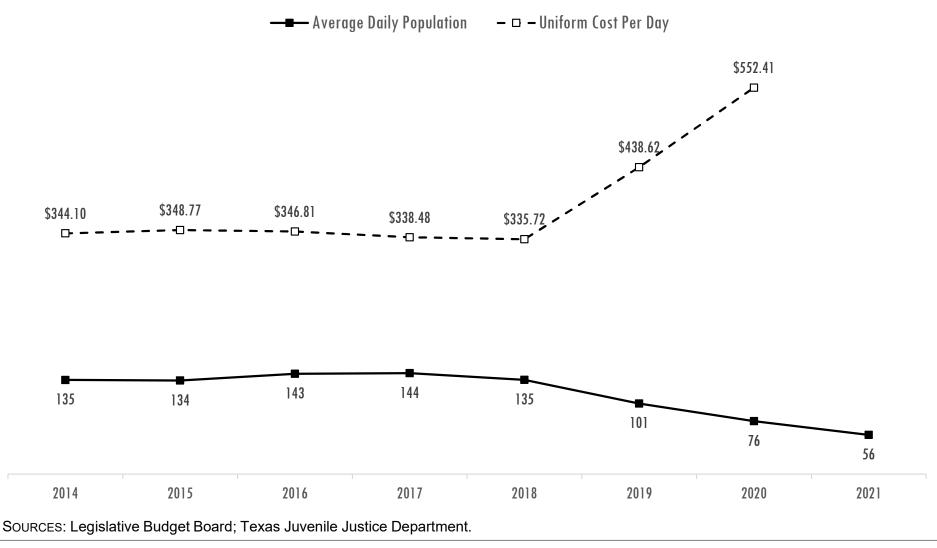


LEGISLATIVE BUDGET BOARD ID: 7682

SEPTEMBER 9, 2022

## **Average Daily Population & Cost Per Day**

### **STATE-RUN HALFWAY HOUSES, FISCAL YEARS 2014 - 2021**

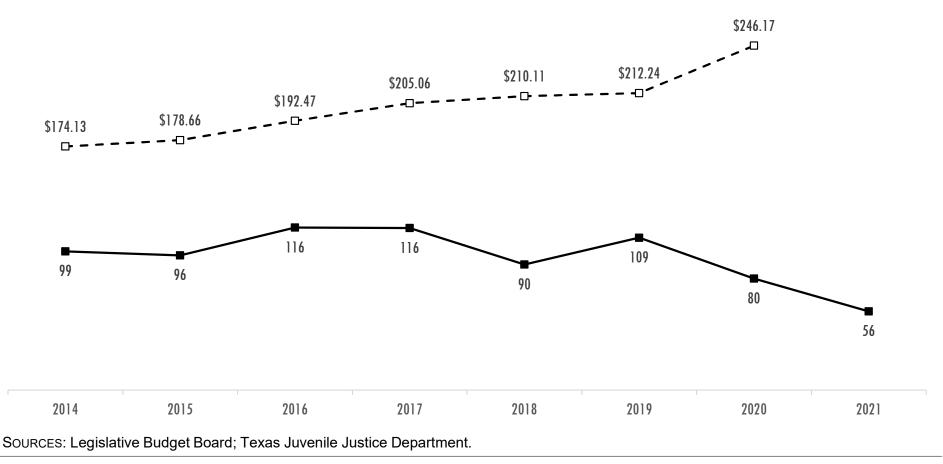


LEGISLATIVE BUDGET BOARD ID: 7682

## **Average Daily Population & Cost Per Day**

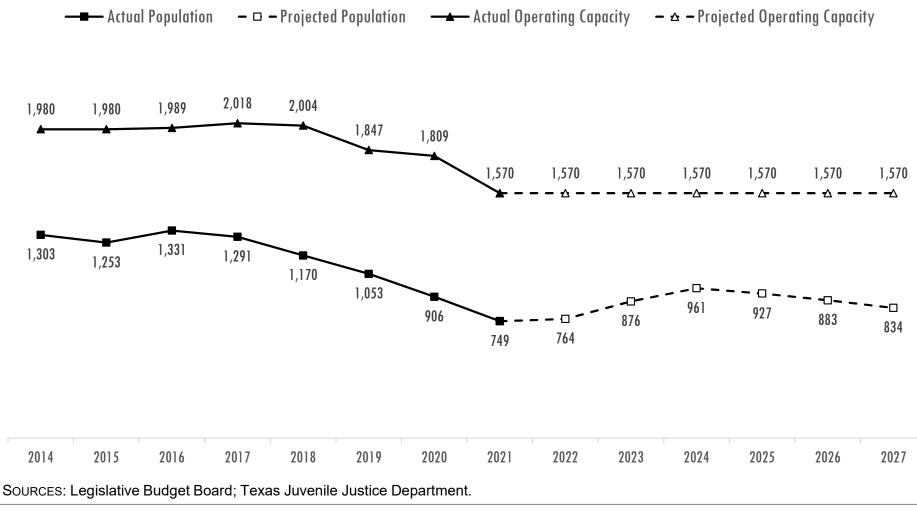
### **TJJD CONTRACT PLACEMENTS, FISCAL YEARS 2014 - 2021**

→ Average Daily Population → □ → Uniform Cost Per Day



## **Actual & Projected Population & Capacity**

### AVERAGE DAILY POPULATION, ALL RESIDENTIAL FACILITIES FISCAL YEARS 2014 - 2027





### LEGISLATIVE BUDGET BOARD

## **Contact the LBB**

Legislative Budget Board www.lbb.texas.gov 512.463.1200