

LEGISLATIVE BUDGET BOARD

Overview of June 2016 Adult and Juvenile Correctional Population Projections

PRESENTED AT THE CRIMINAL JUSTICE FORUM

LEGISLATIVE BUDGET BOARD STAFF

SEPTEMBER 2016

Criminal Justice Forum Parameters

- Diverse group of participants
- Learning opportunity for all
- Limited to the subject area
- Criminal Justice Forums are an opportunity for various groups to come together to learn about and discuss current issues in criminal and juvenile justice.

Feedback Form (Final Page of the Handout)

What did you like mo	t about the forum?			
	ions for improving the forum?			
Ofher comments as so	ggestions			
Legislative staff	your needs, please check the c	ategory that best describ	oes you:	
Legislative staff State agency staff Local government	staff	nigary fhai best descul	os you:	
Legislative staff State agency staff Local government College/University Advocacy group n	staff Faculty Student	મંહલ્પ that best decai	os you:	
Legislative staff State agency staff Local government College/University Advocacy group n Media/bloggers General Public	staff Faculty Student embers		ов уоц:	
Legislative staff State agency staff Local government College/University Advocacy group n Media/bloggers General Public	staff Faculty Student		965 YOU:	
Legislative staff State agency staff Local government College/University Advocacy group n Media/bloggers General Public	staff Faculty Student embers		96 YOU: 	
Legislative staff State agency staff Local government College/University Advocacy group n Media/bloggers General Public	staff Faculty Student embers		965 YOU:	
Legislative staff State agency staff Local government College/University Advocacy group n Media/bloggers General Public	staff Faculty Student embers)es you: 	
Legislative staff State agency staff Local government College/University Advocacy group n Media/bloggers General Public	staff Faculty Student embers		рея уоц: 	
Legislative staff State agency staff Local government College/University Advocacy group n Media/bloggers General Public	staff Faculty Student embers)es you: 	
Legislative staff State agency staff Local government College/University Advocacy group n Media/bloggers General Public	staff Faculty Student embers		рея уоц: 	

Agenda

- Introduction
- Adult Projections
- Juvenile Projections
- Upcoming Qualitative Research
- Projections and the Budget
- Question and Answer

Adult Projections: Overview

The adult projections cover the following correctional populations:

- Incarceration
- Parole
- Community Supervision
 - Felony Direct
 - Misdemeanor Placements

Adult Projections: Methodology

How many adults will come into the criminal justice system? How long will each adult stay in the criminal justice system?

Adult Projections: Methodology

On-hand population with a predicted length of stay/supervision

Admission population with a predicted length of stay/supervision Import these populations into Simul8 and enter number of expected admissions

A projected population is generated

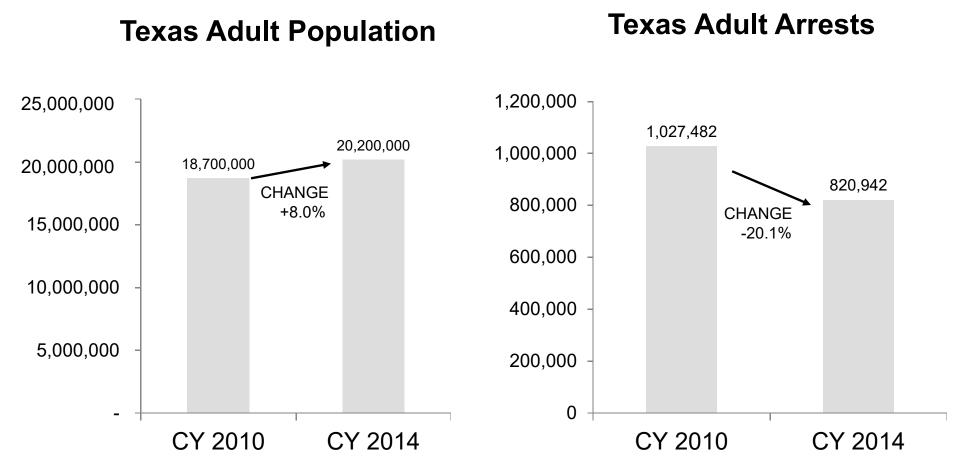
- The simulation model tracks offender movement into, through, and out of the criminal justice system.
- Projections are based on current laws, policies, and practices.

Adult Projections: Methodology

Population projections consider:

- Population trends
- Arrest trends
- Court trends
- Admission trends
- Length of stay/supervision trends
- Legislative, policy, and practice changes

Adult Projections: Key Trends



Note: Adults are defined as individuals age 17 and older.

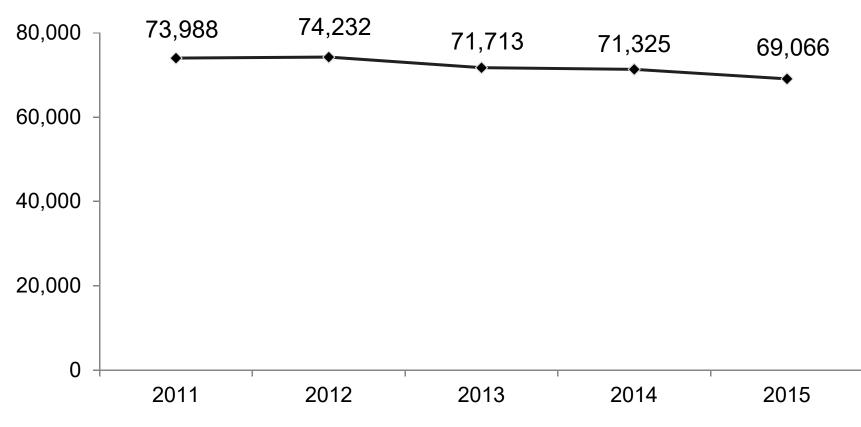
Sources: Legislative Budget Board; Texas State Data Center; Texas Department of Public Safety.

Adult Projections: Incarceration

- The Texas Department of Criminal Justice (TDCJ) administers adult state correctional facilities.
- The projected state incarceration population includes offenders housed in:
 - Prison
 - State jail
 - Substance abuse felony punishment facilities

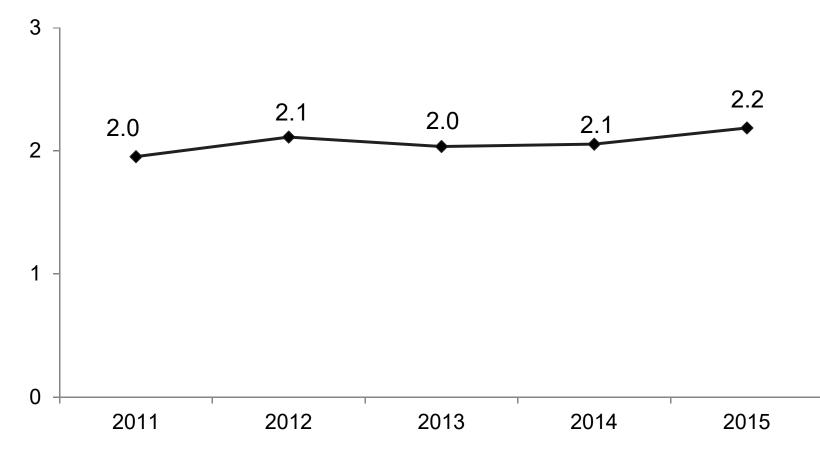
Adult Projections: Incarceration Admissions

Fiscal Years 2011 to 2015



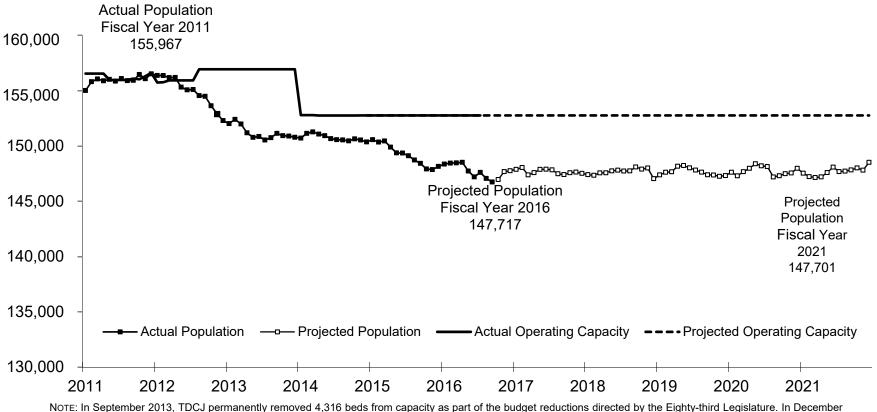
Adult Projections: Incarceration Length of Stay (in years)

Fiscal Years 2011 to 2015



Adult Projections: Actual and Projected Incarceration Population and Internal Operating Capacity

Fiscal Years 2011 to 2021



NOTE: In September 2013, TDCJ permanently removed 4,316 beds from capacity as part of the budget reductions directed by the Eighty-third Legislature. In December 2013, TDCJ permanently removed 40 beds from capacity to accommodate wheelchair accessibility. In July 2015, TDCJ permanently added 5 beds to capacity at the Santa Maria Unit to accommodate the expansion of the Baby and Mother Bonding Initiative program.

Adult Projections: Incarceration

Fiscal Years 2016 To 2021

FISCAL	INCARCERATION POPULATION INTERI L (END-OF-MONTH OPERA			
YEAR	YEARLY AVERAGE)	CAPACITY	DIFFERENCE	PERCENTAGE
2016	147,717	152,765	5,048	3.4%
2017	147,683	152,765	5,082	3.4%
2018	147,668	152,765	5,097	3.5%
2019	147,659	152,765	5,106	3.5%
2020	147,739	152,765	5,026	3.4%
2021	147,701	152,765	5,064	3.4%

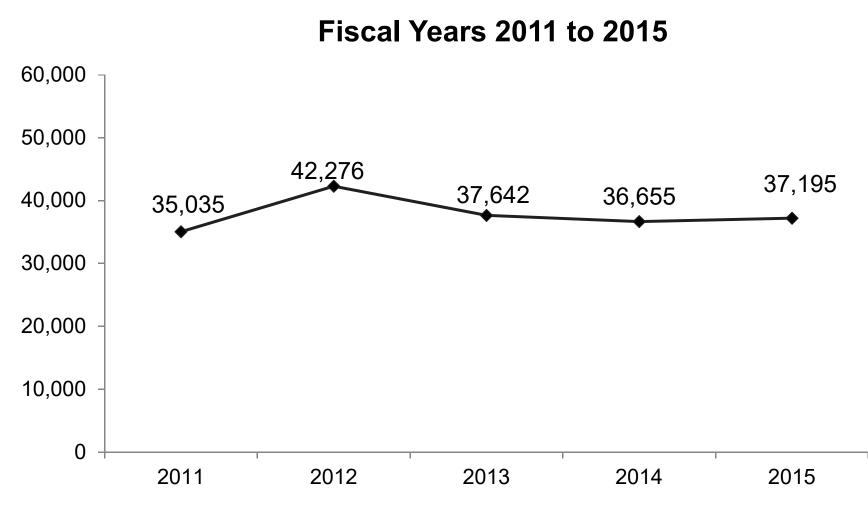
Note: Operating capacity is 96.0 percent of sum of total unit capacities. The TDCJ internal operating capacity includes beds temporarily removed from capacity and will differ from the internal operating capacity reported in the LBB's Monthly Correctional Indicators report.

Adult Projections: Active Parole

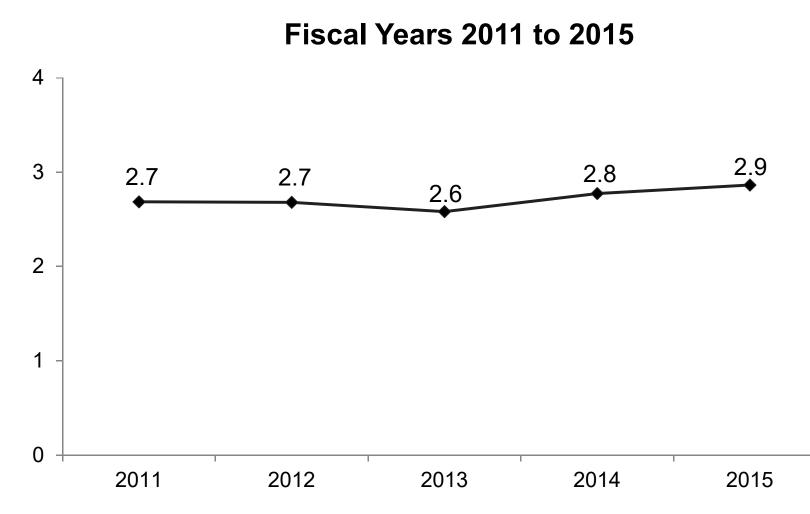
- Statute determines who is eligible for parole and when
- Board of Pardons and Paroles (BPP) determines whether:
 - Eligible prisoners are approved for release to parole
 - Parolees violated supervision terms and, if so, whether to revoke parole
- The TDCJ Parole Division supervises parolees and notifies BPP of supervision violations
- The projected parole population covers active parolees

 parolees who have not absconded

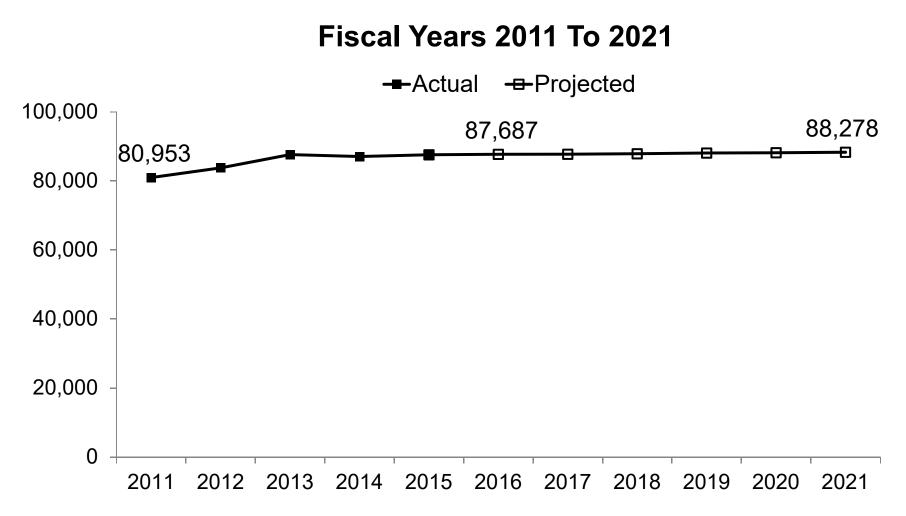
Adult Projections: Active Parole Supervision Placements



Adult Projections: Active Parole Average Length of Supervision (in years)



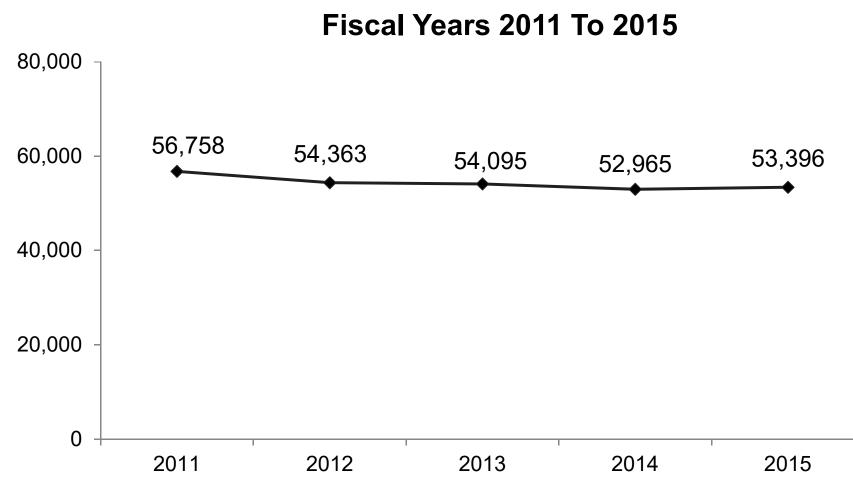
Adult Projections: Actual and Projected Active Parole Supervision Population



Adult Projections: Community Supervision

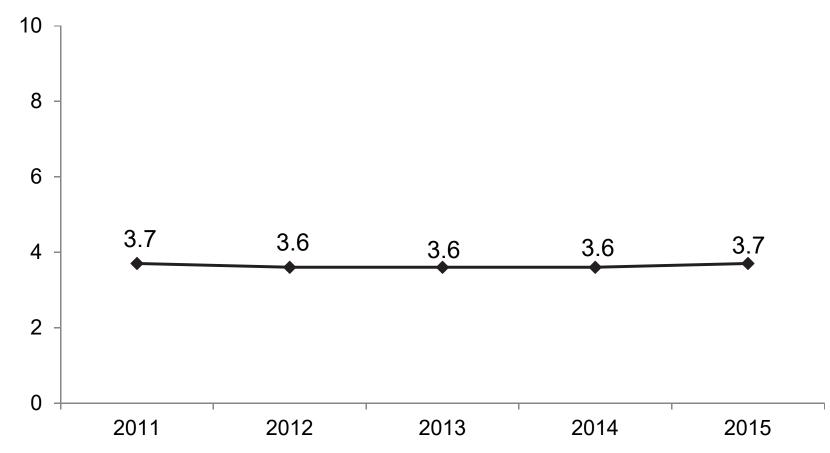
- Local courts:
 - Sentence probationers to community supervision
 - Determine whether a probationer violated supervision terms and, if so, whether to revoke supervision
- Community Supervision and Corrections Departments (CSCDs) supervise offenders and notify courts of supervision violations.
- TDCJ's Community Justice Assistance Division monitors, funds, and supports CSCDs
- The LBB generates projections for felons under direct supervision and misdemeanor placements.

Adult Projections: Felony Direct Community Supervision Placements



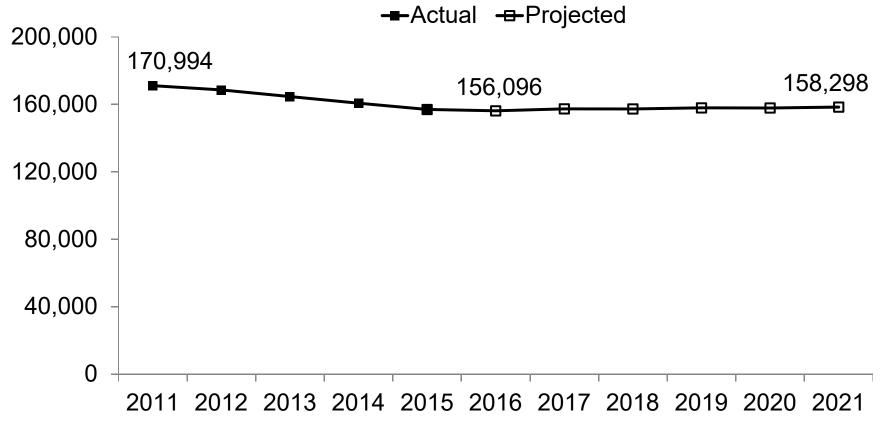
Adult Projections: Felony Direct Average Length of Supervision (in years)

Fiscal Years 2011 to 2015



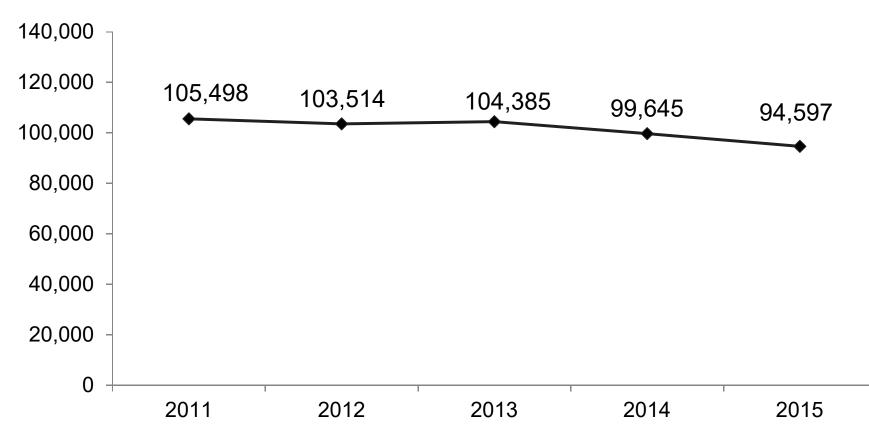
Adult Projections: Actual and Projected Felony Direct Community Supervision Population

Fiscal Years 2011 to 2021

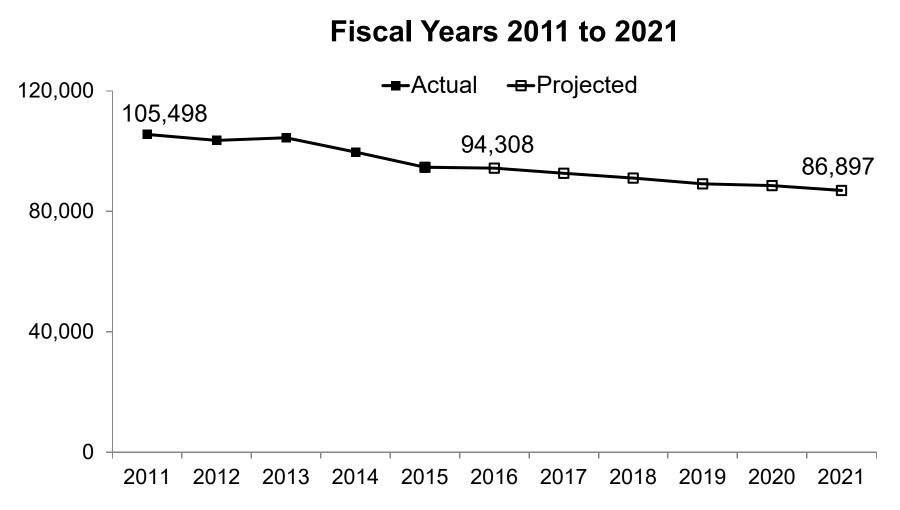


Adult Projections: Misdemeanor Community Supervision Placements

Fiscal Years 2011 to 2015



Adult Projections: Actual and Projected Misdemeanor Community Supervision Placements



Juvenile Projections: Overview

- State Residential Populations
- Parole Populations
- Probation Populations
 - Adjudicated Probation
 - Deferred Prosecution
 - Conditional Pre-Disposition

Juvenile Projections: Methodology

How many juveniles will come into the juvenile justice system?

How long will each juvenile stay in the juvenile justice system?

Juvenile Projections: Methodology

On-hand population with a predicted length of stay/supervision

Admission population with a predicted length of stay/supervision Import these populations into Simul8 and enter number of expected admissions

A projected population is generated

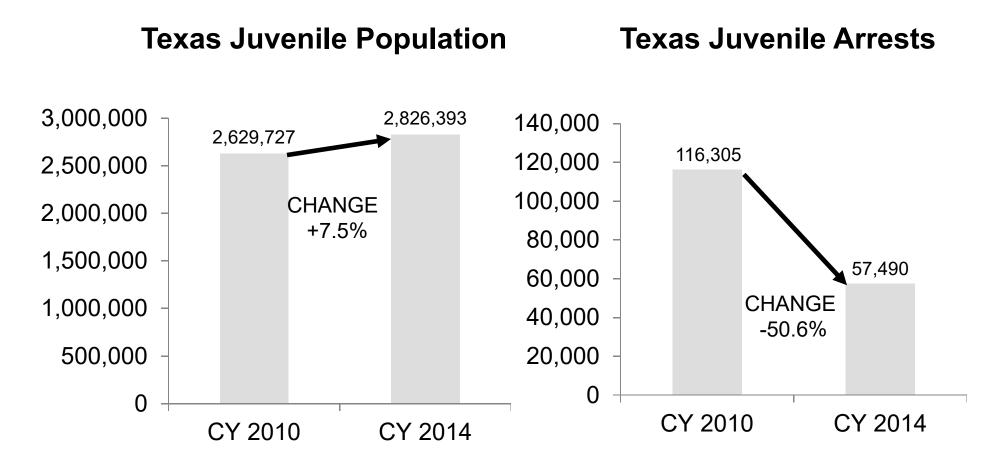
- The simulation model tracks offender movement into, through, and out of the juvenile justice system.
- Projections are based on current laws, policies, and practices.

Juvenile Projections: Methodology

Population projections consider:

- Population trends
- Arrest trends
- Court trends
- Admission trends
- Length of stay trends
- Legislative, policy, and practice changes

Juvenile Projections: Key Trends



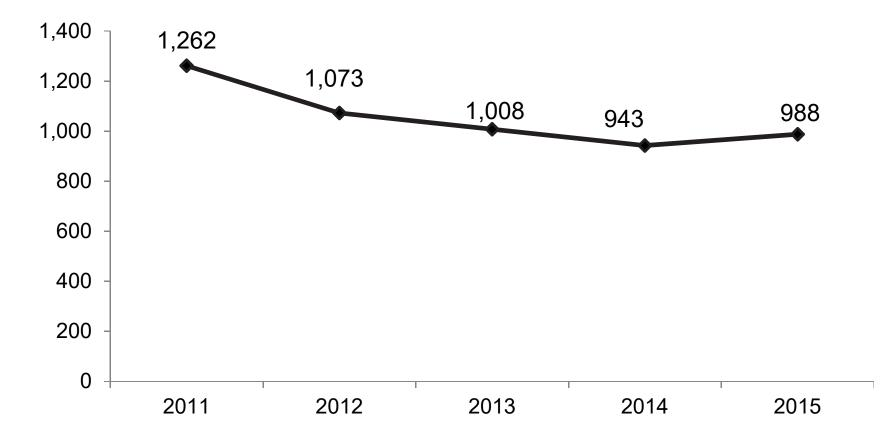
Note: Juveniles are defined as individuals age 10 – 16. Sources: Legislative Budget Board; Texas Department of Public Safety; Texas State Data Center.

Juvenile Projections: State Residential Populations

- The Texas Juvenile Justice Department (TJJD) administers juvenile state residential facilities.
- State residential facilities include institutions, halfway houses, and contract care facilities.
- Juveniles must be released before their 19th birthday.

Juvenile Projections: State Residential Admissions

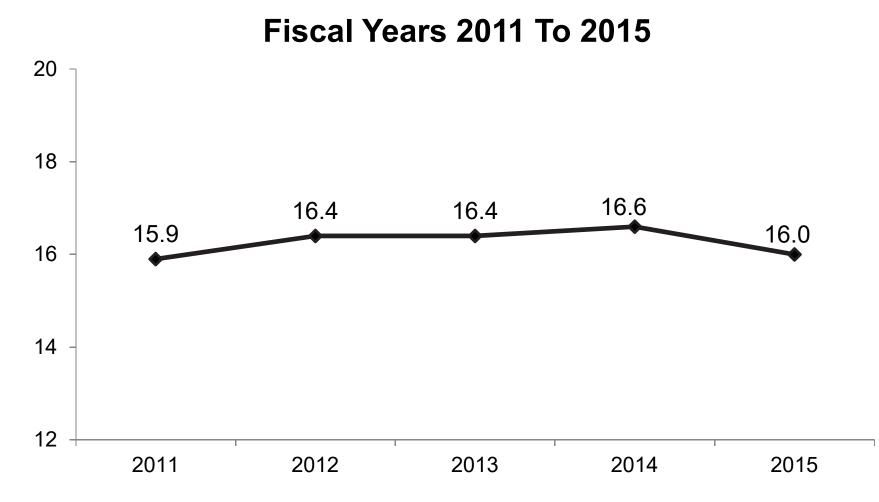
Fiscal Years 2011 To 2015



Sources: Legislative Budget Board; Texas Juvenile Justice Department.

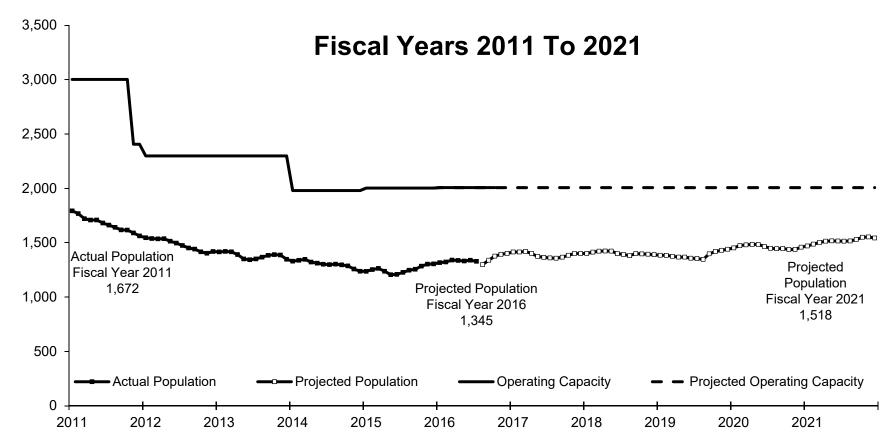
Juvenile Projections:

State Residential Average Length of Stay (in months)



Sources: Legislative Budget Board; Texas Juvenile Justice Department.

Juvenile Projections: Actual and Projected TJJD State Residential Average Daily Population and Operating Capacity



Note: In July 2011, TJJD closed three state residential facilities as part of budget reductions. In September 2014, TJJD permanently removed additional state residential facility beds from capacity when the agency converted open bay areas to single-occupancy rooms; closed two halfway houses; and utilized fewer contract facility beds.

Sources: Legislative Budget Board; Texas Juvenile Justice Department

Juvenile Projections: TJJD State Residential Average Daily Population and Operating Capacity

Fiscal Years 2016 To 2021

STATE FISCAL RESIDENTIAL OPERATING			OPERATING CAPACITY COMPARED TO PROJECTED POPULATION		
Year	POPULATION	CAPACITY*	DIFFERENCE	PERCENTAGE	
2016	1,345	2,007	662	33.0%	
2017	1,389	2,007	618	30.8%	
2018	1,403	2,007	604	30.1%	
2019	1,386	2,007	621	30.9%	
2020	1,460	2,007	547	27.3%	
2021	1,518	2,007	489	24.4%	

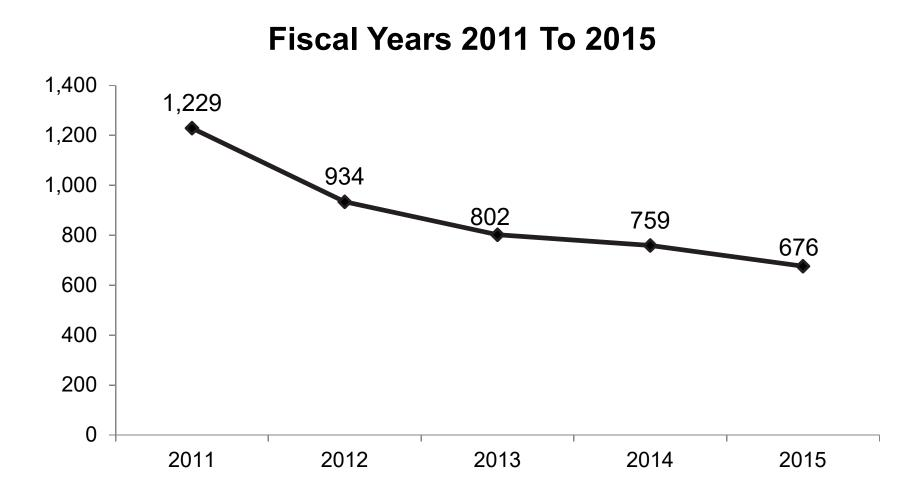
Note: Operating capacity represents the total number of beds available for permanent assignment. Not included within this number are 279 temporary assignment (youth management and clinic) beds. At present there are 513 permanent assignment beds and 76 temporary assignment beds off-line.

Sources:Legislative Budget Board; Texas Juvenile Justice Department.SEPTEMBER 9, 2016LEGISLATIVE BUDGET BOARD ID: 3461

Juvenile Projections: Parole

- TJJD administers juvenile parole.
- Juvenile parole projections include:
 - Juveniles from Texas on parole in Texas
 - Juveniles from other states on parole in Texas
- Juvenile parole projections exclude juveniles from Texas on parole in other states.
- Juveniles from Texas must be released before their 19th birthday.

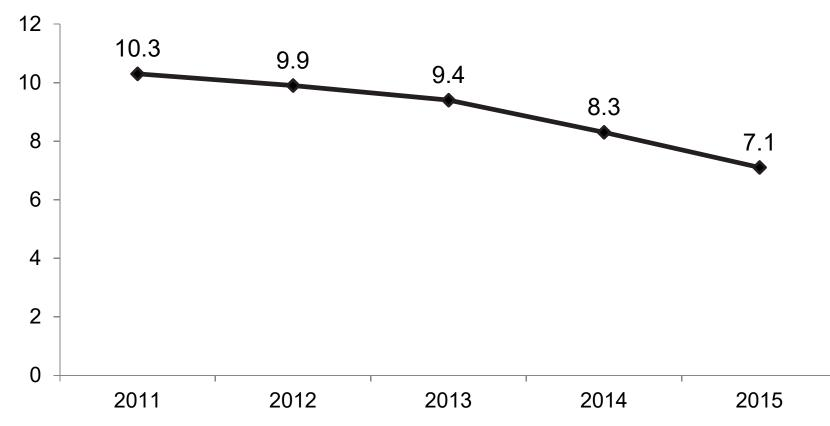
Juvenile Projections: Parole Admissions



Sources: Legislative Budget Board; Texas Juvenile Justice Department.

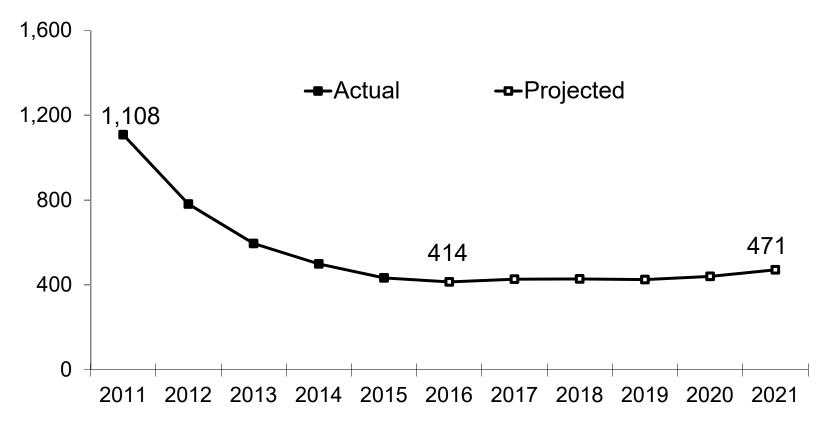
Juvenile Projections: Parole Average Length of Stay (in months)

Fiscal Years 2011 To 2015



Juvenile Projections: Actual and Projected Juvenile Parole Average Daily Population

Fiscal Years 2011 to 2021

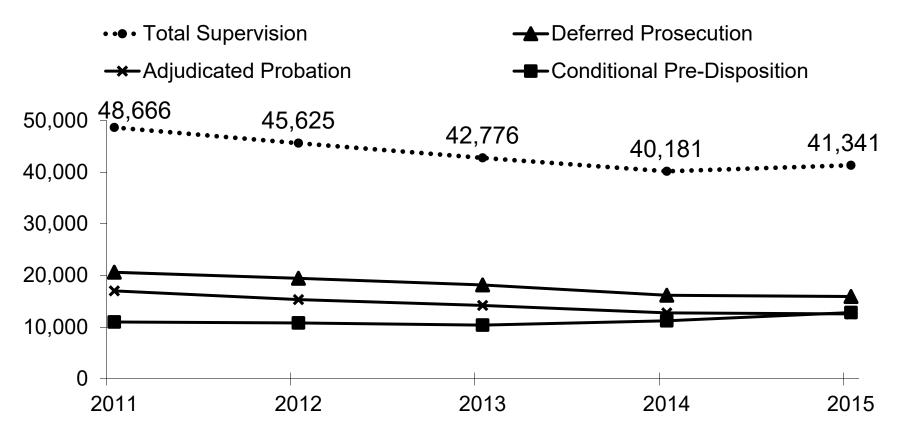


Juvenile Projections: Probation

- Local juvenile probation departments supervise juveniles on probation.
- Juveniles on probation supervision must be released before their 18th birthday unless they are on determinate sentence probation.
- Projections are made for the following populations:
 - Adjudicated Probation
 - Deferred Prosecution
 - Conditional Pre-Disposition

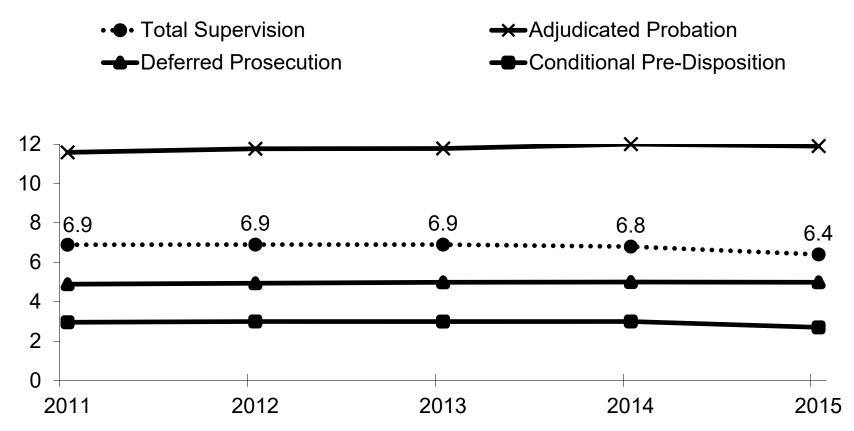
Juvenile Projections: Probation Supervision Admissions

Fiscal Years 2011 to 2015



Juvenile Projections: Probation Average Length of Stay (in months)

Fiscal Years 2011 to 2015

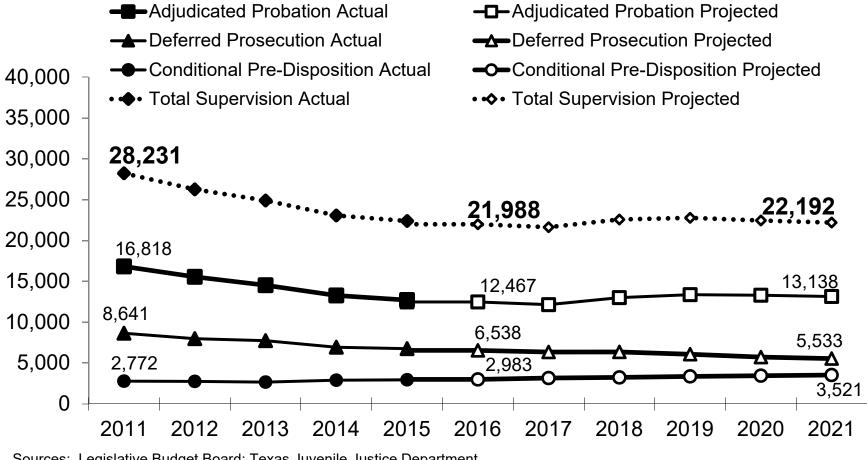


Sources: Legislative Budget Board; Texas Juvenile Justice Department.

SEPTEMBER 9, 2016

Juvenile Projections: Actual and Projected Juvenile Probation Average Daily Population

Fiscal Years 2011 to 2021



Juvenile Projections: Projected Juvenile Probation Average Daily Population

Fiscal Years 2016 To 2021

Year	Adjudicated Probation	Deferred Prosecution	Conditional Pre-Disposition	Total Supervision
2016	12,467	6,538	2,983	21,988
2017	12,141	6,338	3,150	21,629
2018	12,998	6,347	3,226	22,571
2019	13,361	6,064	3,348	22,773
2020	13,293	5,718	3,437	22,448
2021	13,138	5,533	3,521	22,192

Upcoming Fall Qualitative Research

- Numbers don't tell the whole story!
- Qualitative research serves several purposes:
 - Obtain feedback on the June 2016 projections from criminal and juvenile justice field
 - Collect data for qualitative component of January 2017 projections
 - Strengthen rapport with individuals working in the field
 - Learn about trends and events which may not show up in the numbers

Upcoming Fall Qualitative Research

- Methods
 - Focus groups, interviews, and site visits
 - Participants include practitioners, decisionmakers, and offenders
 - Travel to selected professional conferences and locations throughout Texas
 - September 2016 December 2016

Upcoming Fall Qualitative Research

- Sample questions:
 - Texas correctional populations are projected to remain stable over the next few years. Is this a reasonable projection? Why/why not?
 - Juvenile correctional populations are expected to increase slightly over the next few years. Is this a reasonable projection? Why/why not?
 - What legislative recommendations do you have for the upcoming legislative session? Which is the most important recommendation?

Correctional Population Projections and the Budget Process

- Used by agencies to draft legislative appropriations requests
- Used by LBB staff to draft recommendations for the General Appropriations bills as introduced
- January projections are
 - an update to June projections
 - $_{\circ}$ a resource for Legislators

Questions?

The next Criminal Justice Forum will be held Friday, October 7, 2016, at 1:30 PM.



LEGISLATIVE BUDGET BOARD

Contact the LBB

Legislative Budget Board www.lbb.state.tx.us 512.463.1200