

Child Protective Services

Overview of Funding for the Child Protective Services Program at the Department of Family and Protective Services

PRESENTED TO SENATE FINANCE COMMITTEE
LEGISLATIVE BUDGET BOARD STAFF

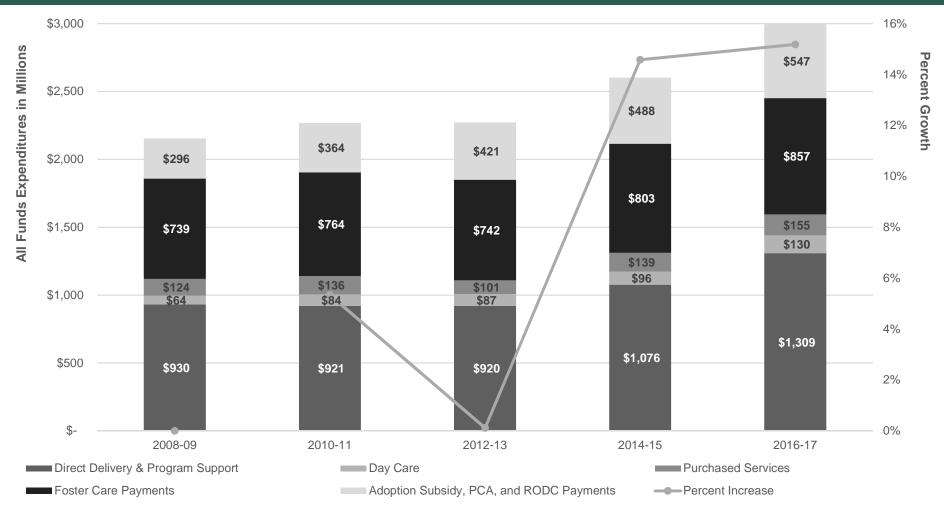
DECEMBER 2017

Child Protective Services Critical Needs

Senate Finance Committee Charge: Monitor the impact of salary increases and additional caseworkers allocated to Child Protective Services last interim:

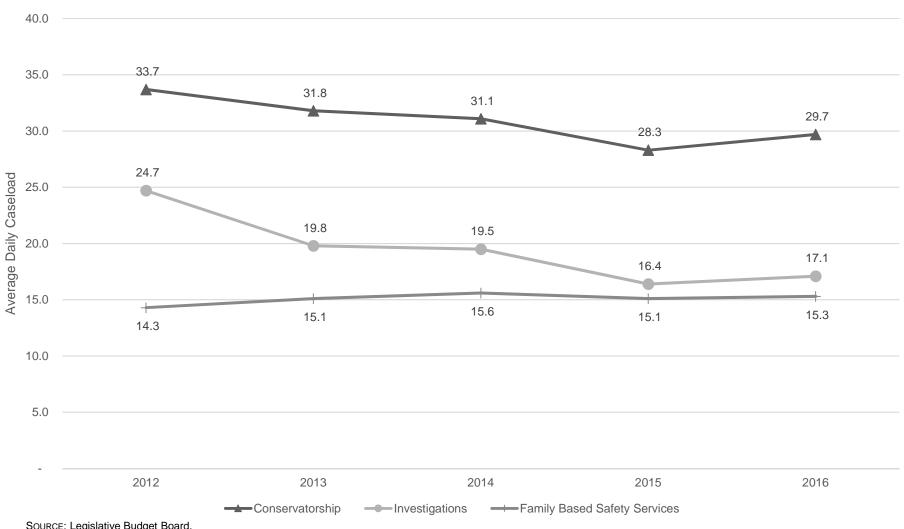
- 1. Historical Child Protective Services expenditures from the 2008-09 biennium to the 2016-17 biennium
- 2. Historical Child Protective Services performance from fiscal year 2012 to fiscal year 2017
- 3. Department of Family and Protective Services November 2016 Critical Needs request
- 4. Approval of Critical Needs funding
- 5. Impact of Critical Needs funding on select performance measures in fiscal year 2017
- 6. Child Protective Services 2018-19 funding
- 7. Current biennial appropriations compared to historical expenditures
- 8. Projected 2018-19 Child Protective Services performance

Historical Child Protective Services Expenditures



NOTE: PCA – Permanency Care Assistance; RODC – Relative and Other Designated Caregivers

Historical Child Protective Services Caseload Performance



November 2016 Critical Needs Request

CPS Direct Delivery Staff
CPS Program Support
Foster Care Payments
APS Direct Delivery Staff
APS Program Support
Central Administration
Other Support Services
IT Program Support
Agency-Wide Automated Systems

	Salary Increase for Current FTEs		Additional FTEs	Salaries for Additional FTEs		To	otal Request Funding
	\$	60,947,811	799.9	\$	45,954,366	\$	106,902,177
	\$	634,270	10.4	\$	670,979	\$	1,305,249
	\$	-	0.0	\$	-	\$	-
	\$	-	2.5	\$	151,195	\$	151,195
	\$	-	0.1	\$	7,080	\$	7,080
	\$	-	6.2	\$	412,783	\$	412,783
	\$	-	0.7	\$	35,862	\$	35,862
	\$	-	9.0	\$	3,366,996	\$	3,366,996
	\$		0.0	\$	1,031,361	\$	1,031,361
al	\$	61,582,081	828.8	\$	51,630,622	\$	113,212,703

Total

General Revenue \$ 101,697,474 Federal Funds \$ 11,515,229 \$ 9,576,650 \$ 29,222,244		0.4.00= 0=0		
	\$	9,576,650	\$	29,222,244
	Ge	Federal Funds		, ,

Estimated Related Benefits \$ 19,645,594

Total Critical Needs Request \$ 81,227,675 828.8 \$ 61,207,272 \$ 142,434,947

Breakdown of Critical Needs Request

Proposed Salary Increase

FTEs Increase Caseworkers 5,824.5 \$1,000 per month Special Investigators \$1,000 per month 179.0 Caseworker Supervisors 20% 899.0 10% **Program Directors** 167.0 Program Directors (SI) 10% 17.0 Program Administrators 10% 12.0 Assistant Regional Directors 10% 11.0 10% Deputy Regional Directors 3.0 Regional Directors* 10% 11.0 7,123.5

Proposed Additional FTEs

	FTEs
Investigation Caseworkers	200.0
Conservatorship Caseworkers	105.0
Family Based Safety Services Caseworkers	145.0
Special Investigators	100.0
Regional Managements and Unit Support	224.0
Statewide CPS Support	54.8
	828.8

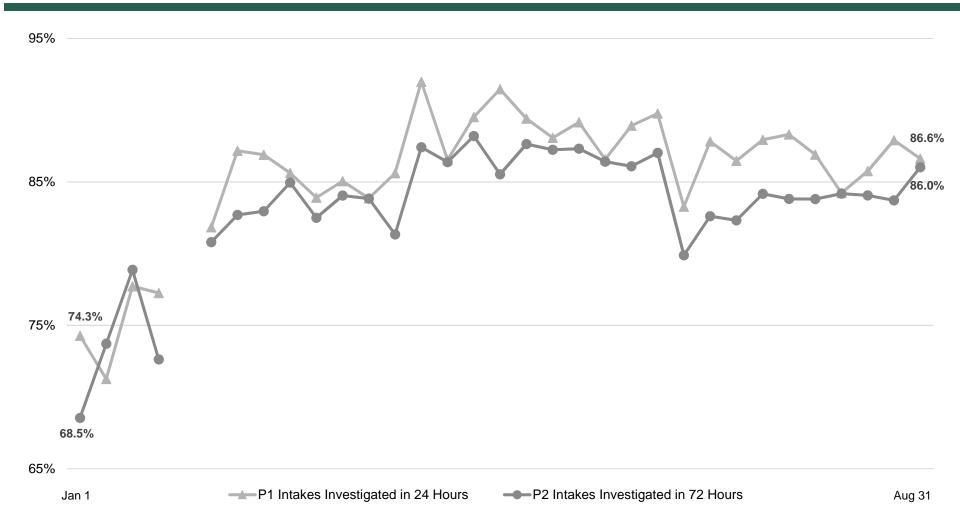
^{*}Salary increases for Regional Directors capped at \$120,000.

Approval of Critical Needs Funding Request

The Department of Family and Protective Services' (DFPS) November 22, 2016 request for critical needs funding was approved by the Legislative Budget Board on December 1, 2016, contingent on the following reporting requirements:

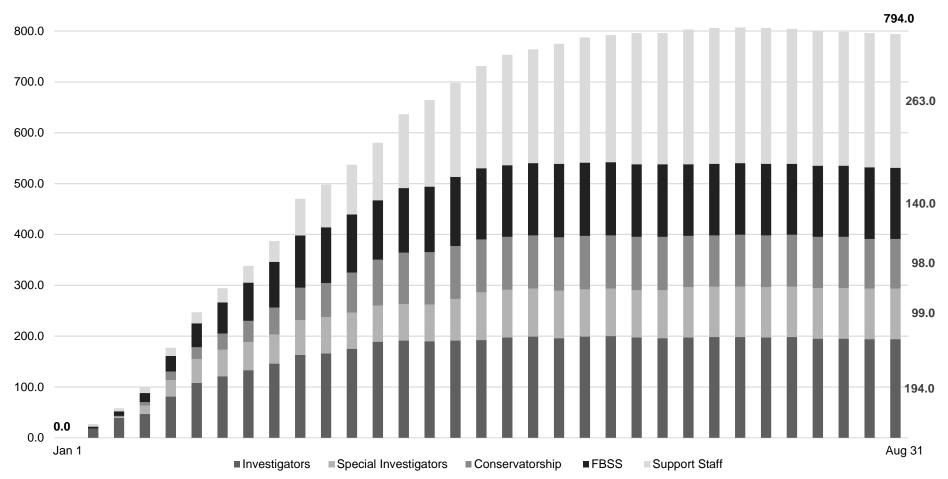
- 1) DFPS must report weekly on the timeliness of Priority 1 and Priority 2 investigations, and meet related benchmarks by May 1 and August 1 of 2017.
- 2) DFPS must report twice-monthly on the following performance metrics:
 - 1) Number of persons hired;
 - 2) Number of persons receiving the requested increase in employee compensation;
 - 3) Average Daily caseload per caseworker;
 - 4) Number of investigations pending more than 60 days;
 - 5) Employee turnover;
 - 6) Number of caseworkers and supervisors that completed required training; and
 - 7) Total expenditures.
- 3) DFPS must report monthly on the reasons for leaving the agency provided in exit surveys of persons receiving the increases in compensation.

Impact of Funding on Timeliness of Investigations January 1 to August 31, 2017



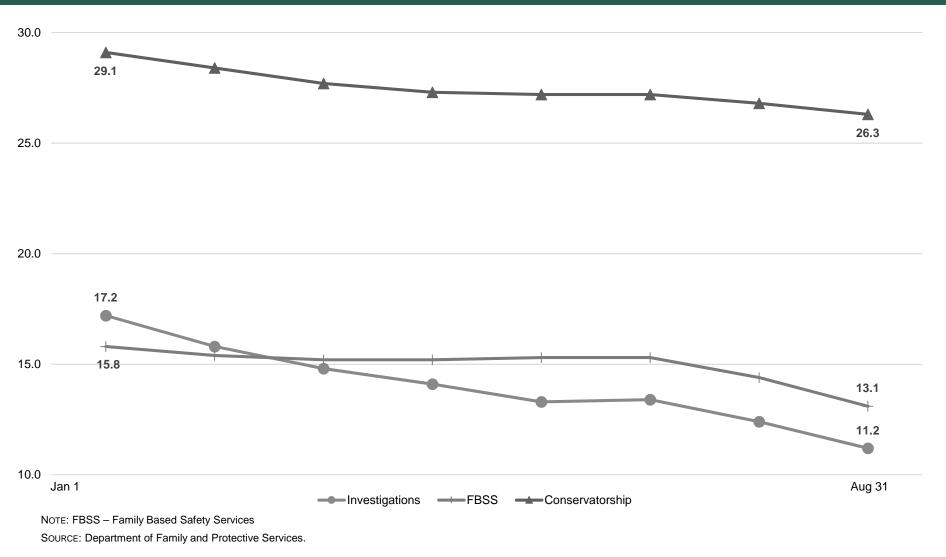
Note: The agency's submission did not include performance data on timeliness of investigations on February 5. P1 – Priority 1, P2 – Priority 2. Source: Department of Family and Protective Services.

Impact of Funding on New Caseworkers January 1 to August 31, 2017



NOTE: The total new caseworkers is a net amount that adjusts the number of new hires by the amount of corresponding new caseworkers leaving employment. Source: Department of Family and Protective Services.

Impact of Funding on Average Daily Caseload January 1 to August 31, 2017



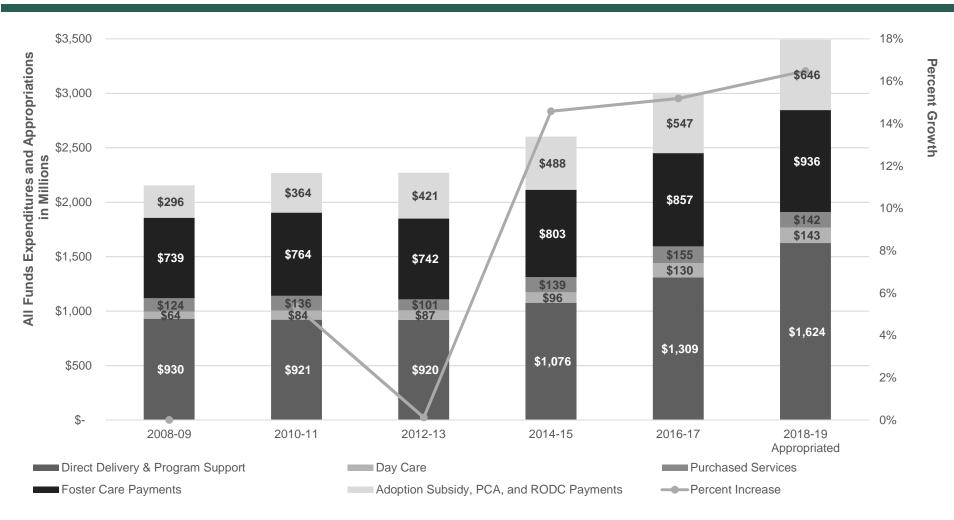
2018-19 Biennial Child Protective Services Funding

	2016-1 <i>7</i> Expended	2018-19 Appropriated	Additional Funding
General Revenue-Related Funds	\$1,645,297,250	\$1,960,839,869	\$315,542,619
Federal Funds	\$1,334,091,572	\$1,515,134,153	\$181,042,581
All Funds	\$2,997,124,682	\$3,491,303,343	\$494,178,661
FTEs	10,329.3	11,324.6	995.3

Additional Initiatives Funded in the 2018-19 Biennium (All Funds)

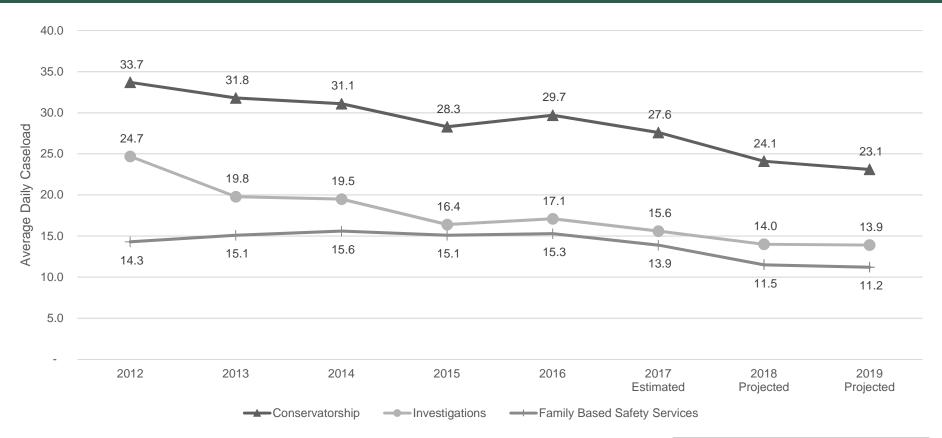
- \$292.8 million to maintain additional FTEs and salary increases approved in the fiscal year 2017 critical needs request;
- \$88.0 million to support an additional 509.5 caseworkers in fiscal year 2018 and 597.9 caseworkers in fiscal year 2019;
- \$79.5 million to increase foster care rates and to expand Community Based Care into three additional regions;
- \$6.4 million to continue the Permanency Care Assistance Program;
- \$32.5 million to increase payments provided to relative and other designated caregivers;
- \$12.4 million to fund forecasted growth in the Day Care Services program;
- \$1.2 million to begin providing Preparation for Adult Living Program services to children at a younger age; and
- \$3.4 million to increase and enhance interoperability between the agency's Information Management Protecting Adult and Children in Texas (IMPACT) database and the Single Source Continuum Contractors providing foster care services.

Current Appropriations Compared to Historical Expenditures



NOTE: PCA – Permanency Care Assistance; RODC – Relative and Other Designated Caregivers

Projected Child Protective Services Caseload Performance



Daily Caseload on Aug 31, 2017				
Conservatorship	26.3			
Investigations	11.2			
Family Based Safety Services	13.1			

Source: Legislative Budget Board and Department of Family and Protective Services.



Contact the LBB

Legislative Budget Board www.lbb.state.tx.us 512.463.1200