

## LEGISLATIVE BUDGET BOARD

# Juvenile Justice System and Adult Community Supervision Funding



## **Statement of Interim Charge**

Examine the funding patterns used to fund the juvenile justice system and adult probation departments. Develop recommendations to ensure the Texas Juvenile Justice Department budget does not dis-incentivize the use of cost-effective best practices such as diverting youth from the juvenile justice system, providing services to youth in their community, and keeping youth closer to home. In addition, review funding to adult probation departments and ensure it provides for an equitable distribution to all Texas Probation Departments.

## **TJJD Funding Patterns**

#### Formula Funding

- Refers to agency strategies formula-funded by Legislature (does not address TJJD policies or formulas for dispersing grants to local probation departments)
- Applies to strategies primarily affected by population fluctuations
  - Goal A Basic Probation Supervision includes funding for face-to-face contacts with probation officers
  - Goal B Institutional Supervision and Food Service, Halfway House Operations, and Contract Residential Placements – includes supervision and food for youth housed in the three types of facilities used for youth committed to TJJD
  - Goal C Parole Direct Supervision includes funding for face-to-face contacts with parole officers
- Primary Methodology LBB projected population for each FY multiplied by actual state cost per day (CPD) from the first year of previous biennium and number of days in each FY
- Other Methodologies May be used if funds transferred in or out of a program or strategy significantly change actual CPD of first year of previous biennium
  - May use agency requested CPD
  - May use previous biennium appropriated CPD

# **TJJD Funding Patterns (cont.)**

### Non-Formula Funding

- Includes strategies, programs and services primarily focused on providing treatment, counseling, and other programs and services based on individual youth needs
  - Goal A Community Programs, Commitment Diversion Initiatives, Mental Health Services Grants, Regional Diversion Alternatives Program
  - Goal B Education, Health Care, Integrated Rehabilitation Treatment
  - Goal C Parole Programs and Services
  - Goal D Office of Independent Ombudsman
  - Goal E Training and Monitoring
  - Goal F Administration
- Methodology may include:
  - · Base program or initiative level funding
  - Agency exceptional item funding
  - Funding for new initiative added by the Legislature
    - For example, Regional Diversion Alternatives Program Initiated in 2016-17 at \$9.1 million; biennialized to \$18.3 million in 2018-19

## **Correctional Population Projections: Overview**

	June 2016 Projections	January 2017 Projections
Purpose:	<ul> <li>Informed Agencies' Legislative Appropriation Requests</li> <li>Informed the 2018-19 General Appropriation Bills as Introduced</li> </ul>	Informed the committee substitutes to the 2018-19 General Appropriation Bills as Introduced
Based on individual level data through:	Fiscal Year 2015	Fiscal Year 2016

- Projections (June and January) are based on current laws, policies, and practices. Subsequent shifts in these factors are considered and may be incorporated into future LBB projections.
- The LBB simulation model incorporates these factors into the population projections and tracks an individual movement into, through, and out of the criminal and juvenile justice system.

# Correctional Population Projections: Methodology

### **Central Questions**

- How many individuals will enter the system?
- How long will they stay in the system?

### Projections Generated Using:

- Expected number of admissions over the projection period
- Predicted length of stay of those admitted
- Predicted length of stay of those in the system at the end of the previous fiscal year

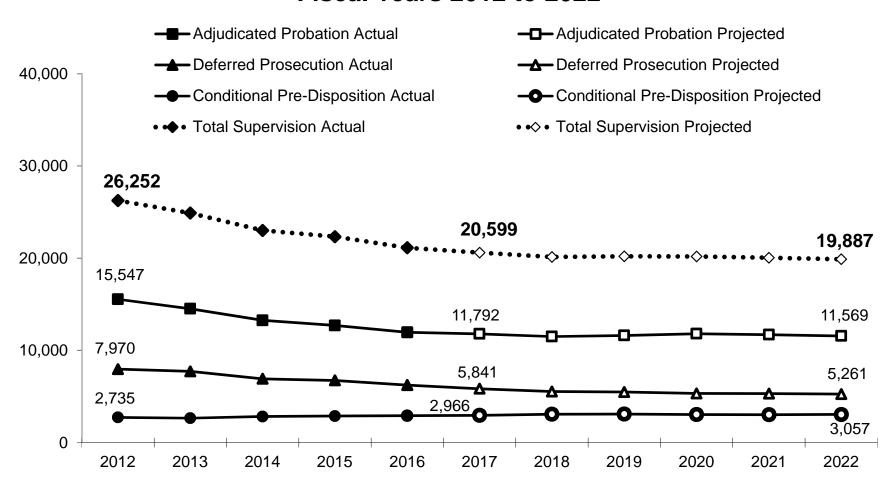
## Juvenile Justice Department Juvenile Probation

#### Goal A – Community Juvenile Justice

- Includes nine strategies, eight consist solely of pass-through grant funding for local probation departments
- Programs include:
  - Basic Supervision
  - Commitment Diversion Programs
  - Mental Health Services
  - Regional Diversion Alternatives program
  - Community Programs
  - Pre and Post-Adjudication Facilities
  - Juvenile Justice Alternative Education Programs (JJAEPs)
- Basic probation supervision grants provide only supervision to juveniles in the system
- Programs and services are funded in other strategies listed above

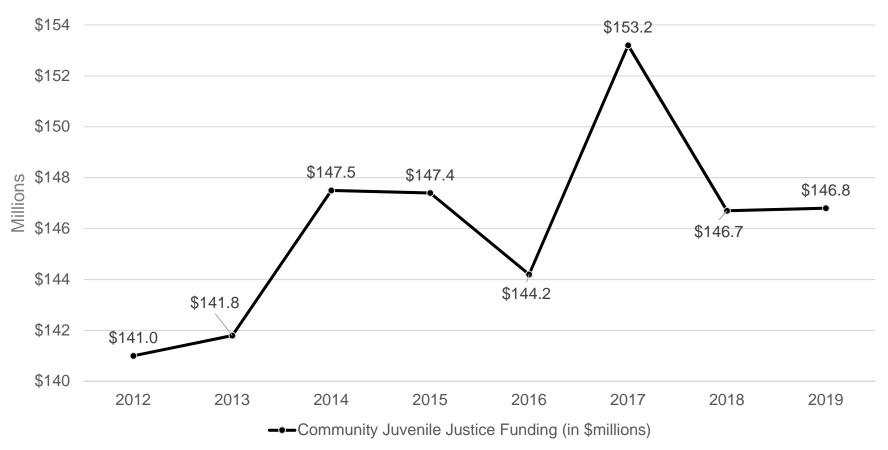
## **Juvenile Probation Supervision Populations**

#### **Fiscal Years 2012 to 2022**



Sources: Legislative Budget Board; Texas Juvenile Justice Department.

# Juvenile Probation General Revenue-Related Funding



Notes: FY 2012-2017 EXPENDED AMOUNTS; FY 2018-19 APPROPRIATED AMOUNTS. EXCLUDES PROBATION REFUNDS (\$2.3 MILLION PER BIENNIUM). FY 2017 expended includes the first full year of funding for the Regional Diversion Alternatives Program. FY 2018-19 appropriated also includes full funding for this initiative, but is offset by reductions for population projection and CPD decreases, and agency requested funding levels for mental health services and pre-and post adjudication facilities grants.

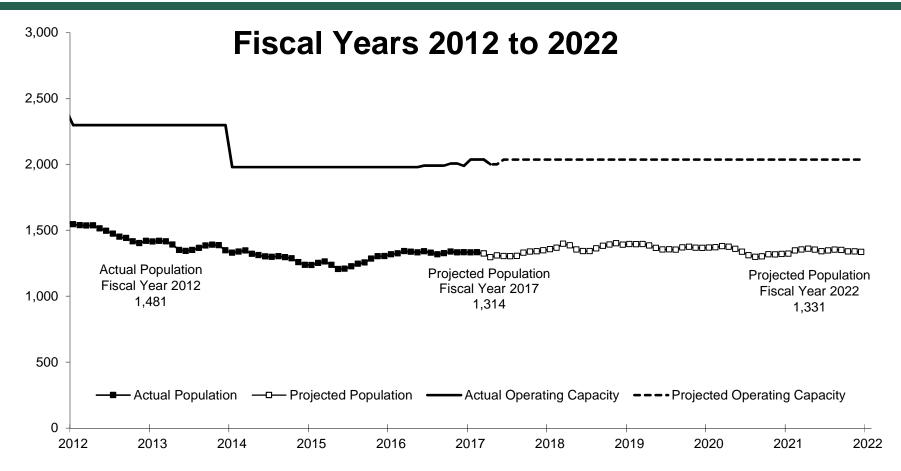
Sources: Legislative Budget Board; Texas Juvenile Justice Department.

## **TJJD State Services and Facilities**

#### Goal B – State Services and Facilities

- Includes 13 strategies, 10 provide direct supervision and services to youth committed to state facilities
- Programs include:
  - Assessment, Orientation, and Placement services
  - Institutional Supervision, Food Service, Operations, and Overhead
  - Halfway House Operations
  - Contract Residential Placements
  - Educational services
  - Health and Mental Health, and Psychiatric Care
  - Integrated Rehabilitation Treatment, including Specialized Treatment

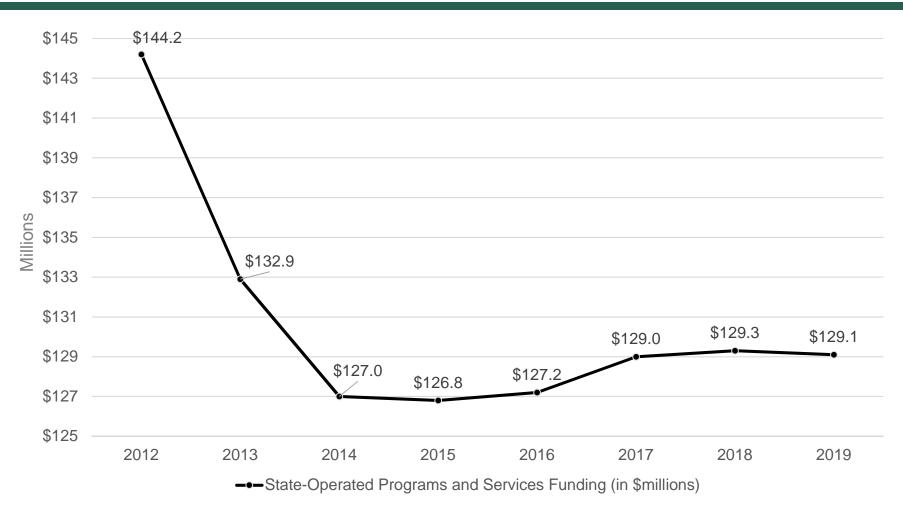
# TJJD Actual and Projected State Residential Average Daily Population and Operating Capacity



Notes: Operating capacity represents the total number of beds available for permanent assignment. Not included within this number are 332 temporary assignment (youth management and clinic) beds. Capacity includes 479 permanent assignment beds and 74 temporary assignment beds offline. The operating capacity is projected to increase slightly from fiscal years 2017 to 2018, when the agency returns 36 beds to capacity which are temporarily offline due to construction. The operating capacity for fiscal year 2017 is the operating capacity as of January 2017.

Sources: Legislative Budget Board: Texas Juvenile Justice Department.

# TJJD State Programs and Services General Revenue-Related Funding



NOTES: FY 2012-2017 EXPENDED AMOUNTS; FY 2018-19 APPROPRIATED AMOUNTS. SOURCES: Legislative Budget Board; Texas Juvenile Justice Department.

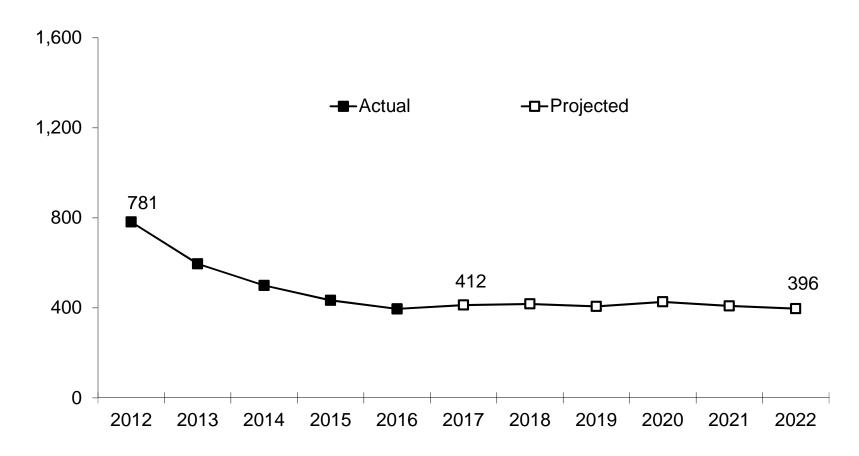
## **TJJD Parole**

#### Goal C - Parole Services

- Includes two strategies:
  - Parole Direct Supervision
  - Parole Programs and Services
- Parole direct supervision provides basic supervision for youth released from TJJD on parole supervision
- Parole Programs and Services provide additional services like aftercare, substance abuse counseling, and specialized treatment

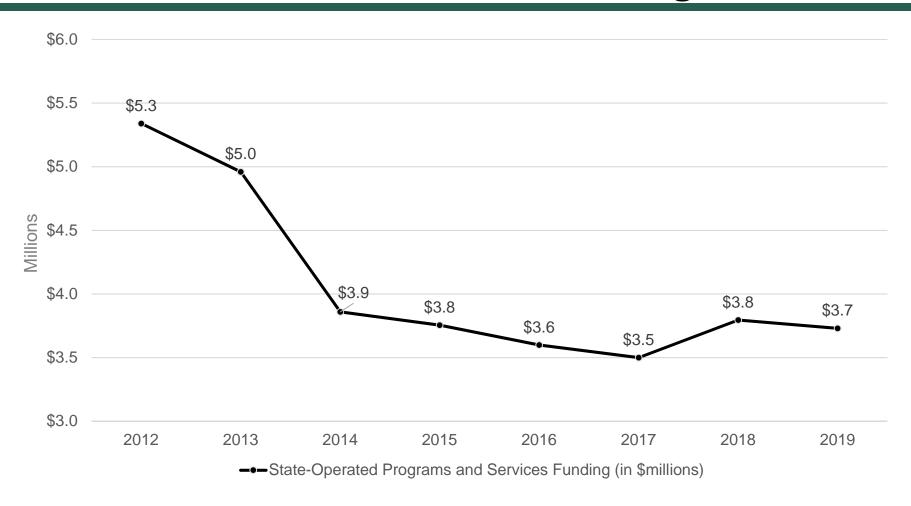
## **Juvenile Parole Projections**

### Fiscal Years 2012 to 2022



Sources: Legislative Budget Board; Texas Juvenile Justice Department.

# TJJD Parole General Revenue-Related Funding



NOTES: FY 2012-2017 EXPENDED AMOUNTS; FY 2018-19 APPROPRIATED AMOUNTS. SOURCES: Legislative Budget Board; Texas Juvenile Justice Department.

# Department of Criminal Justice Adult Community Supervision

#### Goal A – Community Supervision and Discretionary Programs

- Goal is to divert offenders from incarceration through the use of community supervision (probation)
- 123 community supervision and corrections departments (CSCDs) serving Texas' 245 counties
- Community Justice Assistance Division (CJAD) administers state funding to local CSCDs
- CSCDs submit a strategic plan outlining current programs and services
- Goal funding includes both formula funded (Basic Supervision) and non-formula funded strategies (Diversion Programs, Community Corrections, and Treatment Alternatives to Prison)

# **TDCJ Basic Supervision**

### Formula Funding

Refers to agency strategies formula-funded by Legislature (does not address TDCJ policies or formulas for dispersing grants to local probation departments)

Funded by projected number of direct felony and misdemeanor placements at actual cost per day

 Cost per Day - calculated by using actual cost per day of the first year of the previous biennium multiplied by the LBB projection and the number of days in each year of the next biennium

Basic Supervision – Felony Direct Community Supervision

2018-19 funded at \$1.057 per felony offender per day

Basic Supervision – Misdemeanor Community Supervision

- 2018-19 funded at \$0.70 per placement per day for 182 days per statute
- Appropriations total \$136.4 million in General Revenue-Related Funds in 2018-19 biennium

## **TDCJ Community and Diversion Programs**

#### Non-Formula Funding

Community Corrections Program – Provides a variety of services to probationers

- Distribution: CJAD distributes funds based on the ratio of felons placed directly on community supervision to population of counties in the CSCD's jurisdiction
- 2018-19 Appropriations: \$83.5 million in GR

Diversion Programs - Include residential treatment beds, specialized mental health caseloads, substance abuse programs, and battering intervention and prevention programs

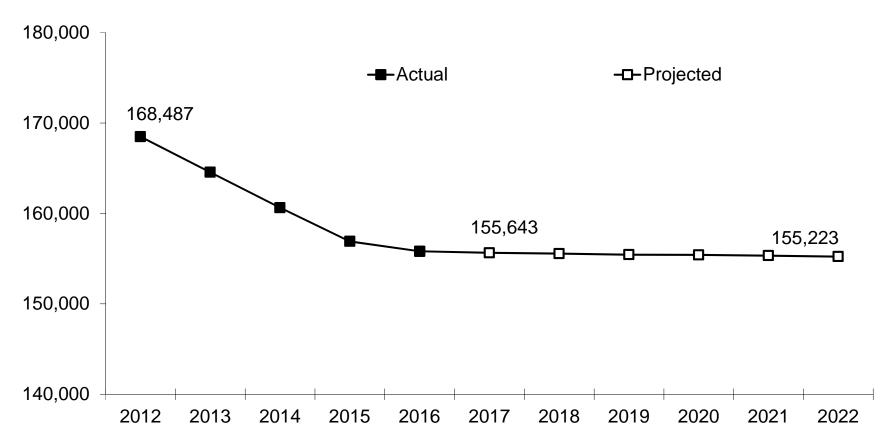
- Distribution: Discretionary grants awarded to CSCD's for programs that divert offenders from incarceration. Requested through grant application process which considers offenders' needs, current CSCD funding, and program performance.
- 2018-19 Appropriations: \$241.0 million in GR, including \$6.3 million for new pretrial diversion initiative

Treatment Alternatives to Incarceration Program - Provides substance abuse screening, assessment, referral and treatment to offenders who do not qualify for or are unable to afford treatment

- Distribution: Grants awarded to CSCDs based on application process
- 2018-19 Appropriations: \$19.8 million in GR

## **Adult Felony Direct Community Supervision**

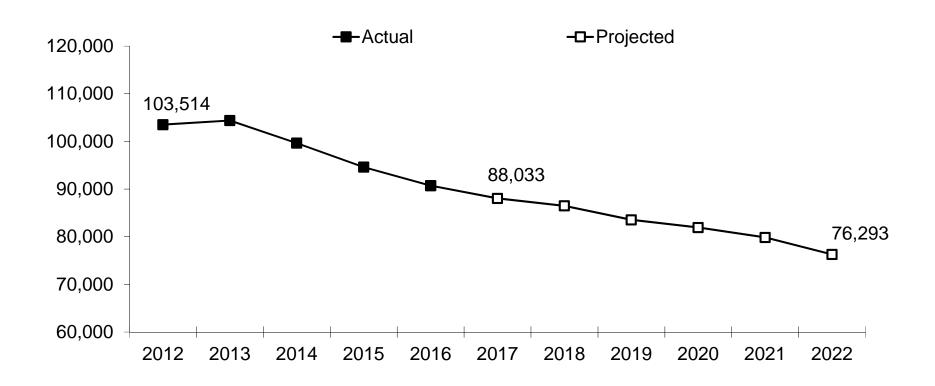
### Fiscal Years 2012 to 2022



Sources: Legislative Budget Board; Texas Department of Criminal Justice.

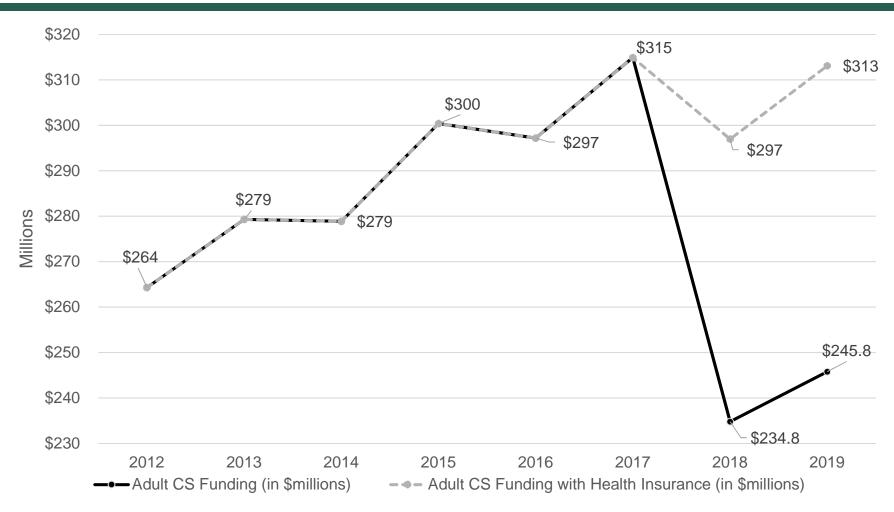
# Adult Misdemeanor Community Supervision Placements

### Fiscal Years 2012 to 2022



Sources: Legislative Budget Board; Texas Department of Criminal Justice.

# TDCJ Community Supervision General Revenue Related Funding



Notes: FY 2012-2017 EXPENDED AMOUNTS; FY 2018-19 APPROPRIATED AMOUNTS. EXCLUDES CSCD REFUNDS (\$13.0 MILLION IN FIRST FY OF EACH BIENNIUM). Dotted line indicates total CS funding across agencies. The Eighty-Fifth Legislature transferred state contributions for CSCD health insurance to the Employees Retirement System. Sources: Legislative Budget Board; Texas Department of Criminal Justice.



## **Contact the LBB**

Legislative Budget Board www.lbb.state.tx.us 512.463.1200